

Impacts of CAP 2015 reforms on animal health and welfare of Scottish dairy herds

B. Vosough Ahmadi^{*}, S. Shrestha, S.G. Thomson, A.P. Barnes, A.W. Stott, Seyda Ozkan

*Land Economy, Environment and Society Research Group, SRUC

MACSUR Conference 2015 8-9th April 2015 Reading

Leading the way in Agriculture and Rural Research, Education and Consulting

Background

- Dairy farms under increasing economic pressure:
 - high production costslow milk prices
- CAP reform imposes further cost cut
- Directly & indirectly affects health & welfare



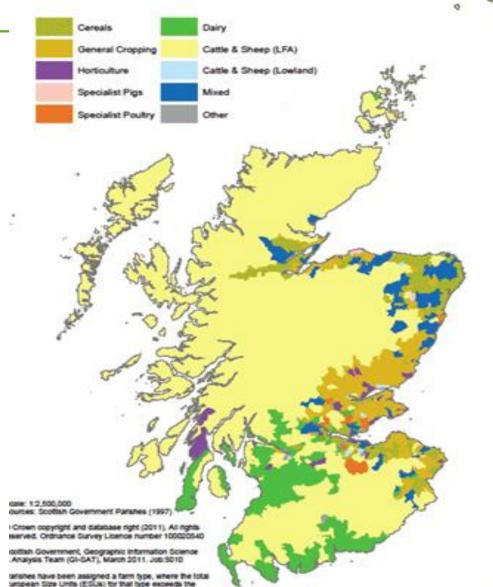


Scottish farm types

sa 25Us for each of the other types.







Impact of CAP reforms



- Redistribution of payments
- >85% of land LFA, majority of which are extensive farming systems
- Effect at farm level could be severe especially for intensive farms
- Dairy farms among the most efficient and most profitable farms in Scotland
- Expected to loose out financially

Objectives & tools



- To assess/predict the direct financial impact of CAP reforms (how farmers will respond!)
- To investigate consequences on animal health, welfare and environment (*how animals and environment will respond!*)
- Farm level optimisation models:
 - LP (ScotFarm)
 - DP

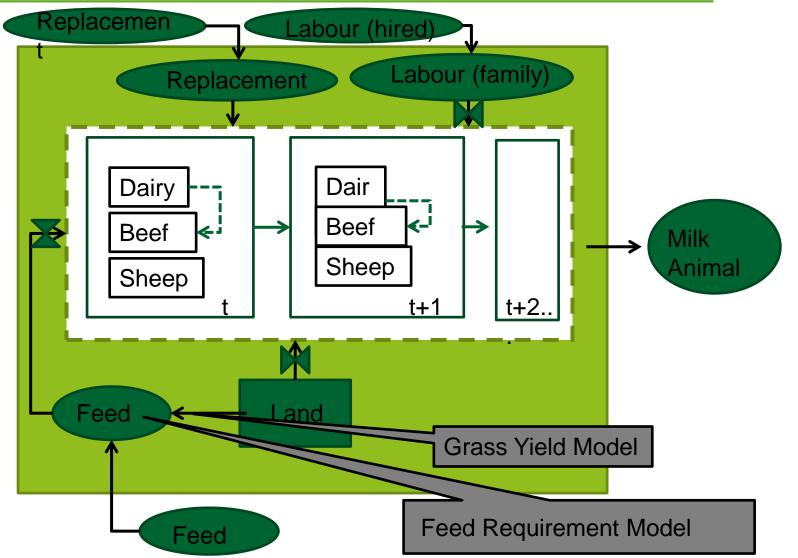
ScotFarm model



- Linear programming optimising profits
- Farm system analysis
 - Replicates farm activities
 - Financial and physical parameters
 - Decision makings
- Pseudo-dynamic
 - Runs over 15 year timeframe but results averaged out of middle 9 years
 - yearly runs with month as a subset

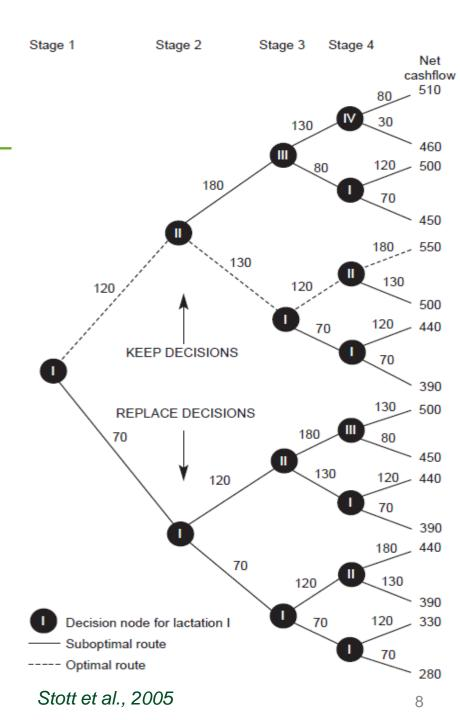
Livestock module





DP model

- Dynamic programming optimising profits
- The objective is to maximise the expected net present value (ENPV) of returns from a current heifer and all its successors
- By selecting the appropriate sequence of keep or replacement decisions at the start of each stage.



Data -- used in ScotFarm



- Scottish Farm Accountancy Survey (FAS)
 Dairy farms 55 farms
- Physical data: land, animals, labour
- Production level: milk, crop, grass yields
- Management: feeding, land, stocking rate
- Prices/costs
- Coefficients: LU, feed contents, labour requirements, feed requirements

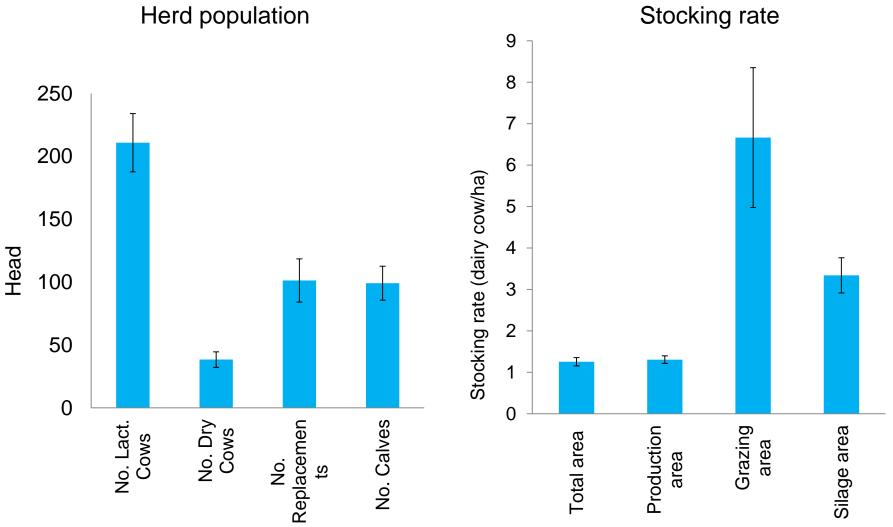
Data -- used in DP model



- An inventory of 42 commercial dairy farms in Scotland collected in 2013 that contains:
 - Physical data (farm area, nutrition and labour supply)
 - Health/welfare data (e.g. reasons for culling and number of cows culled in each category)

Examples 1

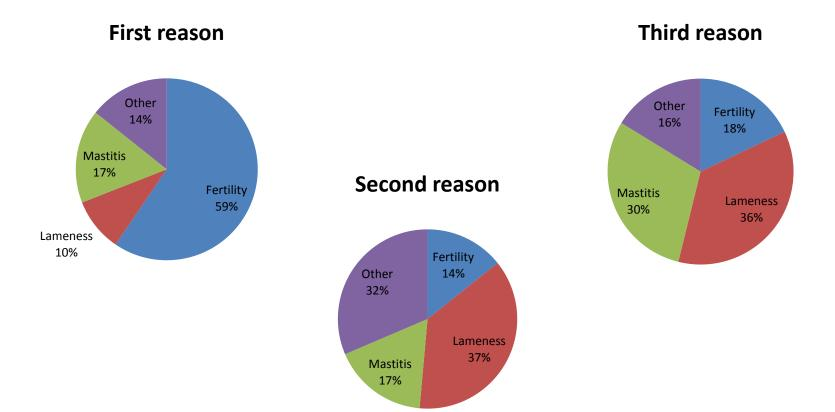






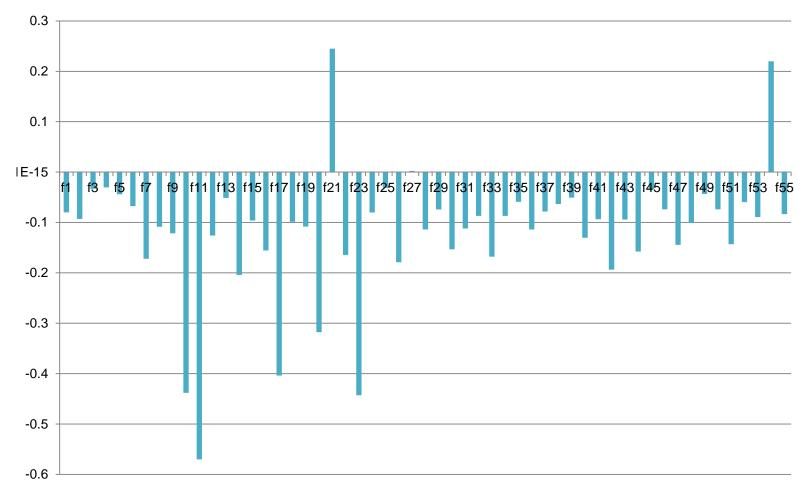


Proportion of farms with the main causes of culling expressed as first, second and third reasons for culling.



Results (farm margins using ScotFarm)

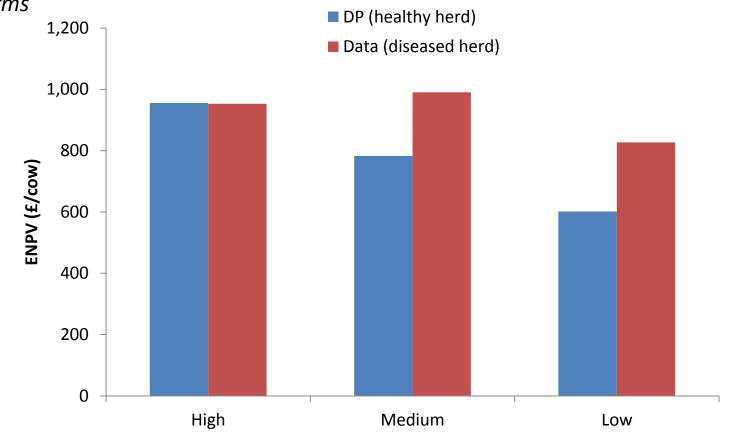
Percentage difference in Farm Net Margin of 55 farms under payment scenarios compared to the Baseline scenario



Results (ENPV using DP model)



Profit per cow expressed as expected net present value (ENPV £/cow) for each herd category predicted by the DP model compared to estimated figures for the 42 studied farms



Results DP

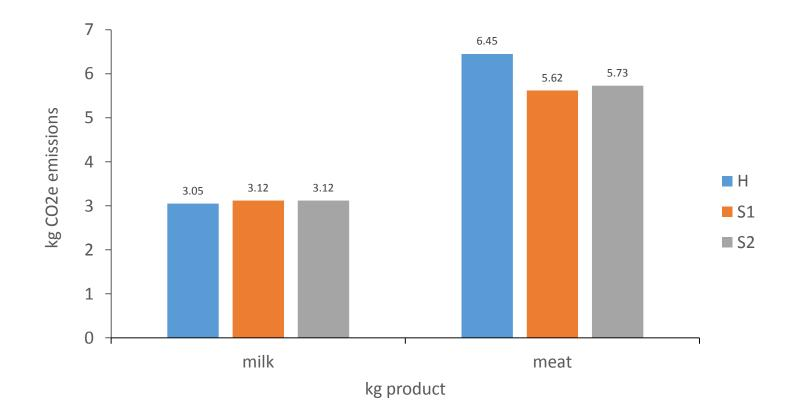


Comparing optimum culling rates estimated by the DP model with the averages of actual rates observed in the dataset.

	Farm production categories		
	High	Medium	Low
Involuntary culling (DP model)	0.039	0.044	0.021
Involuntary culling (Data)	0.031	0.044	0.021
Voluntary culling (DP model)	0.087	0.086	0.093
Voluntary culling (Data)	0.164	0.233	0.063
Total culling rate (DP)	0.126	0.130	0.114
Total culling rate (Data)	0.203	0.277	0.083

Results (emissions using DP and HolosNor models)

The GHG emissions produced for kg milk and meat under three scenarios examined: H: healthy herd, S1: herd with mastitis, S2: herd with mastitis and penalised milk price.



Conclusions



- The majority of Scottish dairy farms loose out under the CAP 2015 reforms
- Large farms are the biggest losers (reduction in margins by up to 30% - 55%)
- Increased culling and replacement rates adopted as a strategy to compensate low productivity imposed by poor fertility, lameness and mastitis
- This increases GHG emissions as a result of having more replacements and younger animals



- RESAS: This research is funded by Scottish Government's Rural and Environment Science and Analytical Services Division (RESAS) under Theme 4 and 6 (2011-2016).
- Jack, M., Haskell, M., D'Eath, my colleagues at SRUC for data collection.



Leading the way in Agriculture and Rural Research, Education and Consulting